AN EVOLUTIONARY APPROACH TO AUTOMATIC VIDEO EDITING

T. Wang¹, A. Mansfield², R. Hu¹, J. P. Collomosse¹

¹ CVSSP, University of Surrey, Guildford, Surrey, UK.

² MTRC, University of Bath, Bath, UK.

Abstract

Digital video has become affordable and attractive to home users, but skill and manual labour are still required to transform amateur footage into aesthetically pleasing We present a novel algorithm for transforming raw home video footage into concise, temporally salient We interpret the sequence of editting operations applied to footage as a 'program' comprising cutting, panning and zooming constructs. We develop a Genetic Programming (GP) framework for representing and evolving such programs. Under this framework, the search for an aesthetically pleasing video edit becomes a search for the optimal genetic program. Our aesthetic criterion promotes the inclusion of people in shots, whilst penalising rapid shot changes or shot changes in the presence of camera motion. We present results on some representative home videos.

Keywords: genetic programming, consumer video, editting.

1 Introduction

Falling hardware costs have prompted an explosion in casual digital video capture by domestic users. However, once captured, this video is infrequently accessed and often lies dormant on the user's hard disk. One explanation is that raw home video requires substantial editting to be comparable, in terms of aesthetics and succinctness, with professional footage. For example, amateur home videos often contain lurching pans as the camera operator switches subject, and subjects often suffer from poor framing. This can lead to videos that are not enjoyable to watch, despite the periods of interest within them.

We present an algorithm to breathe life into users' video repositories by editting raw video footage into salient, aesthetically pleasing clips. We are concerned with three types of *editting operation*:

- Cut frames are removed to shorten the video.
- **Zoom** frames are spatially cropped to focus attention.
- Pan view-port moves to follow a subject.

These operations may be applied to source video, with appropriate parameters and in a specific sequence, to produce an *editted video*. We interpret this sequence of operations

as a *program*, and state finding the "best" program under some aesthetic criterion (Sec. 3) to be equivalent to finding an optimal edit sequence for a particular home video. We contribute both a novel representation for such programs, and a novel method for searching the space of programs using a Genetic Programming (GP) framework.

GP is an evolutionary optimization method [10]. Similar to the more common Genetic Algorithm (GA), GP creates a population of putative solutions (individuals) and "breeds" the best individuals together to produce successively improved generations of solutions [7]. With GP, however, the solutions are parse trees (programs) rather than points in a fixed-dimensional search space. GP is well suited to the problem of video editting, since the number and order of editting operations may vary greatly between video sequences. Furthermore, evolutionary algorithms such as GP are well suited to large search spaces in which the combination of distinct yet locally optimal solutions (e.g. partial video edits) are likely to yield globally preferable solutions. To the best of our knowledge, GP has not been previously applied to the automated editting of home videos.

Section 2 outlines our GP representation of an edit sequence. Our optimization process and aesthetic measure are described in Section 3. We present and discuss the results of applying our algorithm to representative home videos in Section 4, concluding in Section 5.

1.1 Related Work

Automated video editing is closely related to research on video summarisation, which has gained momentum in recent years. Many such algorithms rely on shot detection to extract representative key-frames from video [15]. Such techniques are well suited to movies exhibiting frequent cuts between shots, but are ill-suited to home videos (typically captured as a single lengthy shot). An alternative is [3] who model video as a trajectory through a high-dimensional appearance space, cutting key frames at points of high curvature.

Techniques that summarise video into shorter videos by 'cutting' frames have been proposed. Lienhart defines a visual quality metric, creating an automatic digest of home videos by selecting portions of video with good quality and inserting transition effects [12]. Girgensohn *et al.*'s semi-automatic "Hitchcock" system [6, 5] is similar to [12], but defines quality in terms of camera stability; we incorporate a similar cue in our work. Hua *et al.* propose an automatic video editing system

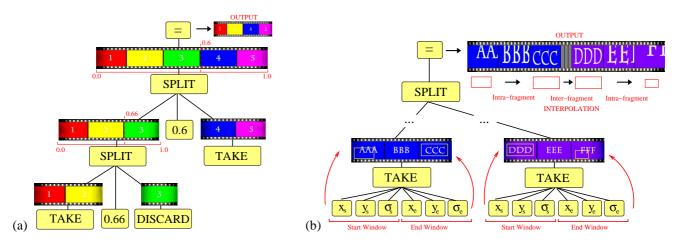


Figure 1: Representation for video editting. (a) cutting; the "split", "take" (detail omitted) and "discard" operators are used to create an editted video comprising frames 1,2,4,5. (b) pan/zoom; the "take" operator specifies a start and end crop window for each video fragment. When fragments are concatenated, interpolation of window parameters is performed by "split".

that seeks to cut video to synchronise motion in selected sub-shots with music tempos [9]. Attention models for video summarization were studied in [13, 14], integrating visual, auditory, and linguistic cues.

Most recently researchers have looked beyond cutting, to the framing of video content (e.g. zooming/cropping). Al-Hames *et al.* controlled multiple cameras to select and zoom-in on meeting participants to "direct" a live video stream of a meeting [1]. Hospedales and Williams recently explored Bayesian networks to learn director preferences for similar real-time editting of streamed video [8]. Such techniques necessarily make temporally local editting decisions. Our GP approach performs global optimization over all frames of a precaptured video.

2 Representation of Video Edits

We represent an editting sequence as a program, specifically as a parse tree in which nodes act as operators that either manipulate or combine video fragments to form the output clip. In this section we develop our tree representation.

2.1 Cutting

We begin by considering the basic cut operation, in which frames are removed from a video sequence in order to enhance its interest or aesthetic appeal. Under our tree representation, non-terminal nodes in the tree act as "split" operators that divide a video fragment into two sub-parts, passing the resulting fragments to their children. The point of division is governed by an operand on the node [0,1] representing the normalised length of the input video fragment. Thus split has three children; a child constant node specifying the real-valued division point, and two child operator nodes. Video fragments may be divided recursively by further non-terminal split nodes. Terminal nodes may then either "discard" a fragment, or "take" it i.e. incorporate it in the output sequence. The final editted video sequence is obtained via in-order traversal

of the parse tree, appending video fragments as *take* nodes are encountered. We find linked lists of frames to be an appropriate data structure for managing fragments.

The *split*, *take* and *discard* operators form a basic editing system with cutting functionality. Fig. 1a provides an illustrative example of a terminal set comprising *split*, *take* and *discard* operators. It is easy to prove the sufficiency of this representation. Taking an unedited sequence of arbitrary length we can, by creating a tree comprising the right arrangement of *split* nodes, split the sequence into its individual constituent frames. We can then create any possible output sequence by applying *take* and *discard* operators.

2.2 Panning and Zooming

In addition to cutting (temporal cropping) we enable a degree of freedom in the framing of video content through a spatial cropping mechanism. The effect of the cropping mechanism is to define a window around a portion of the frame, and then to scale that region to full frame size when outputting the editted video. When the window is appropriately positioned, this has the effect of "zooming" in on interesting content (e.g. a person) and so improving the framing of the scene.

We implement this operation by modifying the *take* terminal operator defined above. By specifying the cropping window as operand on the *take* node, we are able to specify the region of interest for cropping over each video fragment incorporated into the final editted video. Absence of cropping becomes a degenerate case; the crop window is simply positioned over the entire frame. To avoid visual artifacts we constrain the aspect ratio of the window to match the frame. The window's position is thus defined by operand $[x, y, \sigma]$; centre (x, y) and a uniform scale factor σ . Specifying the cropping window geometry in this manner also reduces our search space.

Although camera pans are technically achievable by splitting video into individual frames, and carefully specifying crop windows, this is not practically achievable by our GP

Instead, we explicitly incorporate camera optimization. "panning" through an extension of the cropping mechanism. We extend the take operator again, to now have two operands: a crop window at the starting frame, and a crop window at the ending frame of the fragment. When outputting the final editting video, the window parameters are linearly interpolated between the start and end frames of each video fragment. Cropping thus becomes a degenerate case of panning, where the start and end cropping windows are identical. take terminal node thus has six constant node operands $[x_s, y_s, \sigma_s, x_e, y_e, \sigma_e]$, where subscripts s and e indicate start and end frame respectively. As with the division point on the split non-terminal operator, these parameters are represented by normalised constant terminal nodes. Parameters (x, y) are normalised to frame width and height, while σ is normalised to range from half frame size (0) to full frame size (1). Figure 1b gives an illustrative example.

2.3 Concatenation of Video Fragments

Optimizations frequently result in parse trees that split video into many small fragments, with similar but slightly different cropping windows. This can result in a distracting flicker and instability in the final video. To mitigate against this, we perform some interpolation on window parameters when video fragments are concatenated by the *split* non-terminal operator.

Suppose two fragments F_1, F_2 , of durations t_1, t_2 , and with window parameters $\omega_1 = [x_s, y_s, \sigma_s, x_e, y_e, \sigma_e]$ and $\omega_2 = [u_s, v_s, \tau_s, u_e, v_e, \tau_e]$ are to be concatenated. A straightforward approach is to replace the end and start windows of F_1 and F_2 respectively with an interpolated window ω_I :

$$\omega_I = \frac{t_1}{t_1 + t_2} (\omega_2 - \omega_1) + \frac{t_2}{t_1 + t_2} \omega_2. \tag{1}$$

However, when a substantial *discard* has been made between fragments, it may be more appropriate to permit a discontinuity in the window geometry i.e. leaving ω_1 and ω_2 unmodified.

Our solution is to update the windows using a weight derived from the temporal distance d between the start and end of F_2 and F_1 respectively:

$$\omega_1 \leftarrow \omega_1 + e^{-kd}(\omega_I - \omega_1)
\omega_2 \leftarrow \omega_2 + e^{-kd}(\omega_I - \omega_2)$$
(2)

where k=0.5 provides interpolation over cuts up to $d\leq 10$ frames (i.e. $\sim \frac{1}{2}$ second duration).

3 Genetic search for an optimal edit

We first describe the fitness function by which we measure the aesthetics of a video edit, and then provide the specifics of our GP optimization process.

3.1 Fitness of a video edit

Our fitness measure for a putative video edit seeks to estimate both the level of interest, and the aesthetics of the editted output video.






Figure 2: Video meta-data is extracted as a pre-process; we measure interest through detection of people (left), and interframe motion via optical flow (right). Result V4 (Sec. 4.2)

Our fitness function incorporates two terms for measuring interest; the total captured interest and the average interest captured over selected frames. The first term promotes completeness of interests selected from the raw video footage, while the second term promotes removal of "interest sparse" frames to produce feature rich video. The second term also encourages subjects of interest to be framed such that they occupy most of the scene. With respect to aesthetics, Arijon [2] notes that frequent short-term cuts within a sequence are unpleasant for the viewer. In some situations such cuts are appropriate, e.g. fast action shots, but these are too specific for general home video editting. Scene and camera motion should also be minimal at the points where shot boundaries are introduced. To incorporate these preferences, we introduce penalty terms for short cut sequences or cuts made in the presence of large-scale motion.

In line with these heuristics, we specify the following fitness function over all frames $\{E_1, E_2, ..., E_N\}$ included in the editted video:

$$\mathcal{F}(E) = \frac{P^{SC}}{N} \sum_{i=1}^{N} \left(w_1 \cdot CI(E_i) + w_2 \cdot \frac{CI(E_i)}{N} \right) \cdot e^{-\gamma M(E_i)}$$
(3)

Where CI(.) is a normalised operator evaluating the *captured interest* within a frame (subsection 3.1.1). M(.) is a sum of the optical flow vector magnitudes within a frame (Figure 2, right). SC(.) is a count of the number of short fragments within the editted sequence (below $\frac{1}{2}$ second), and constitutes a penalty term on short clips when $0 \le P < 1$. The pairs of parameters P, γ and $w_{1,2}$ are weights on the aesthetics and interest terms respectively, and may be adjusted to user preference. The latter weights are empirically selected to find the trade-off between the completeness and richness of captured interests. We give typical values with results in Section 4.

3.1.1 Captured Interest

Home video is predominantly used to capture life events, and people (e.g. friends and family) are frequently the objects of interest in such footage. In our system we correlate interest with the presence of people in a shot. Specifically, the greater the viewing area occupied by images of people, the more "interesting" and thus optimal our video is deemed to be. Person detection can be achieved in a number of ways, such as human face detection [18] and upper-body detection [4]. We opt for the latter, since face detection systems tend to perform poorly over the wide variations in pose, scale and lighting typical in home movies. Figure 2 (left) shows application of a popular cascade based person detector [4] to typical source footage. We obtain our value for CI(.) by averaging the probabilities of pixels belonging to a person over the cropped window within the editting frame.

More sophisticated definitions of interest exist — for example considering temporal [16] and auditory [13] cues, or even models of linguistic semantics [14]. Although other normalised measures might be substituted, we find our measure suitable for the domain of home video. Our method also has the advantage that CI(.) and M(.) may be efficiently pre-computed by finding bounding regions for people in each frame of video, and intersecting those polygons with the cropping window to obtain the area of overlap during optimization. However we emphasise that our technical contribution is not in the interest measure $per\ se$, but rather in demonstrating the feasibility of a GP framework for identifying optimal video edits.

3.2 GP Optimization

Ideally a GP operator set should fulfil three criteria identified in [17]. First, any operator should return a value on any input, called evaluation safety. Second, the operator set should be sufficient; it should have enough expressive power to generate any possible solution to the problem. Third, the operators should be type consistent, i.e., return values of the same type so as they can be freely interchangeable in breeding.

Criteria one and two are satisfied (Section 2) however our constant terminal nodes return a different type (\Re) to that of the non-constant terminal and non-terminal nodes (video). This breaks the third condition of "type unity". Koza *et al.* suggest use of a *constrained semantic structure* in such cases; effectively performing separate cross-over and mutation for constant and non-constant nodes [11]. We follow this strategy in subsection 3.2.3.

An overview of the optimization is shown as a flowchart in Fig. 3. We begin by randomly generating a large set of programs (or "individuals", collectively referred to as the "population"). Each individual represents a putative solution, in the form of our edit tree representation (Section 2). GP is an iterative process, in which pairs of individuals are selected from each generation stochastically — with a bias to fitness — and combined via a breeding process of "cross-over" and "mutation" to create a population for the next generation. Thus at each iteration, the fitness of all individuals in the population must be evaluated using eq. (3) to enable fitness-proportionate selection. Optimization can be halted when maximum fitness within the population shows negligible improvement over several successive generations.

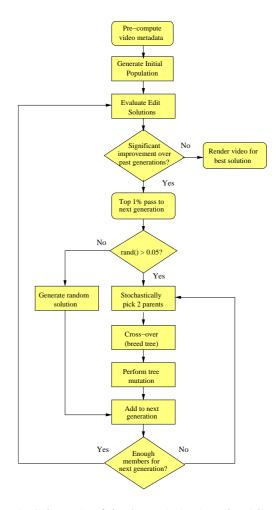


Figure 3: Schematic of the GP optimization algorithm.

3.2.1 Initialization

Individuals within the first generation are initialised independently and randomly. In our experiments we use a generation size of 500. An individual's parse tree is constructed recursively by picking a node from the set of possible operators $\{take, discard, split\}$. Operators requiring constant operands will have appropriate child nodes created. In the case of a non-terminal operator being picked, further operators must be generated for the remaining child operands. The process recurses in a depth first manner until a terminal operator is generated. When choosing an operator for a non-constant node, the decision on type of node is made stochastically according to depth of recursion. Non-terminal nodes are less likely to be generated at deeper points on the tree. When generating a constant node, a value is picked uniformly at random, in range [0,1] as all operands are normalised by design (Section 2).

3.2.2 Elitism

At each iteration, the top $\sim 1\%$ fittest individuals pass through directly to the next generation. To maintain population

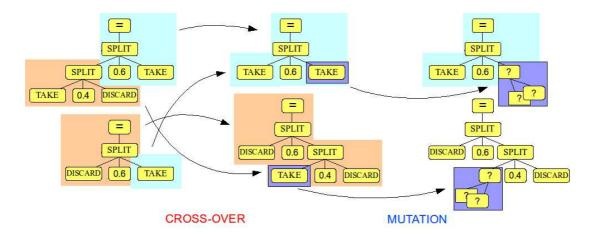


Figure 4: Illustrating the breeding process. GP crossover; parent trees are traversed depth-first. Corresponding nodes and their subtrees may be exchanged. Constant node operands are carried with their operators. GP mutation; non-constant nodes and their subtrees are replaced, with low probability. The value of constant nodes are subjected to mild Gaussian noise.

diversity, $\sim 5\%$ of the next generation is reinitialised at random. The remainder of the next generation is bred from the current, using the processes of cross-over and mutation.

3.2.3 Cross-over

Cross-over is the mechanism by which elements of parent individuals are mixed to produce offsprings for the next generation. In GP this is achieved by constructing two new parse trees using portions of the parent parse trees.

Given two parents A and B we create two new individuals N_1 and N_2 , initially by duplicating A and B. We then traverse N_1 in a depth-first manner, simultaneously traversing N_2 to create a one-one correspondence between nodes in N_1 and N_2 . Where such a correspondence is possible (i.e. moves are possible from a parent node to a child node in both trees), we may swap the node and subtree below it in N_1 with the corresponding node and its subtree in N_2 . The swap is made with probability 0.2 in our experiments. Figure 4 illustrates the process.

As our representation lacks type unity, evaluation problems will be encountered if constant nodes are substituted with nonconstant nodes during swapping. Thus when a child node is swapped, its constant nodes are carried from the source to the destination tree in situ (as if logically part of the child node). Any non-constant operands are then recursively descended and swapped stochastically as before.

Mutation introduces diversity into the population, enabling exploration of the solution space. Again, due to the lack of type unity we must mutate constant and non-constant nodes using a separate mechanism. In the case of constant nodes, we iterate through nodes in N_1 and N_2 adding Gaussian noise to the real value assigned to each constant node encountered. The mean of the noise is the node's pre-mutation value, with a small standard deviation (0.5) in our experiments. In the case of non-constant nodes, we iterate through nodes in N_1 and N_2 ,

and will generate an entirely new subtree for a node (using the method of subsection 3.2.1). Figure 4 illustrates this process. The probability of making such a mutation is 0.1 for all our experiments.

4 Results and Discussion

To evaluate the video editing system, we captured home videos covering a variety of events. Here we present the results of five videos $(V1-V5)^1$. In V1,V2 we disabled our zooming/panning mechanism to show the effects of the cutting operator alone. In V3-V5 the full system is evaluated.

4.1 Cutting only

Figure 5 depicts frames from our source videos, regularly sampled along a time-line running left-right. The presence of blue below the time-line indicates detection of interests (people), and red indicates portions of the source video time-line that were selected and concatenated to create the editted output.

The V1 and V2 source footage depicts family members at the park. In V1 the cameraman periodically becomes distracted and points the camera at the floor or at uninteresting objects. The system has identified contiguous blocks of interest in the video, and cut three sections of the source time-line for concatenation into the final editted video. Virtually all of the interest is captured in a minimal number of cuts. In V2 cuts have been made not only to maximise the density of interest in the clip, but also to prohibit rapid cutting in frames where detection of people is intermittent. This is frequently the case using [4] when people's backs are turned to the camera, or are of small scale. For these results, system parameters were set such that the ratio $w_1: w_2$ was 1: 10, P=0.99, and $\gamma=10^{-5}$. Figures 6,7 show convergence with negligible change in population fitness or diversity after ~ 20 iterations.

¹The source and editted videos are included in the supplementary material

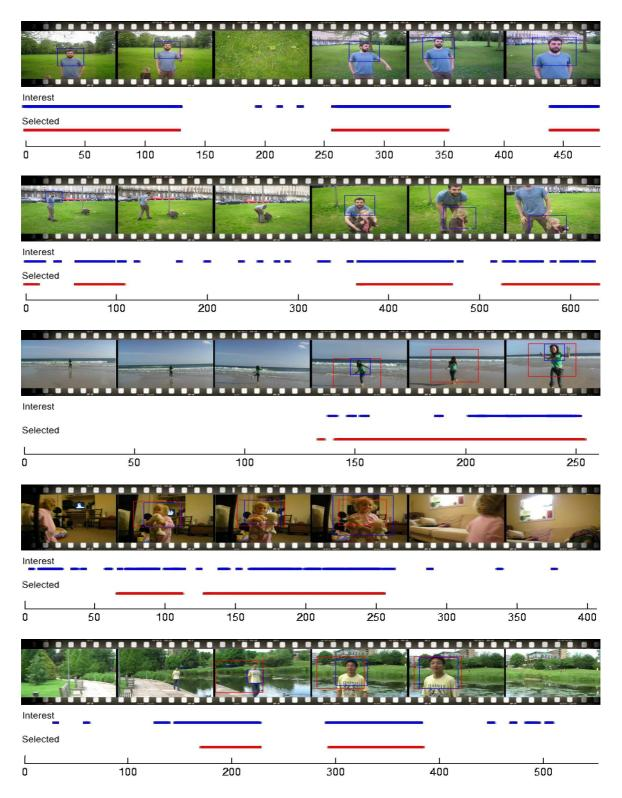


Figure 5: Evaluating our system over videos (V1-V5), from top to bottom. For V1 and V2 we disabled zooming/panning. A time-line (in frames) runs from left to right, annotated in blue to show presence of interest, and in red to show segments of video selected for output by our editting process. Frames have been sampled from the source video at regular intervals; the blue box indicates the areas of interest detected. In the case of V3-V5 the red box shows the cropping window.

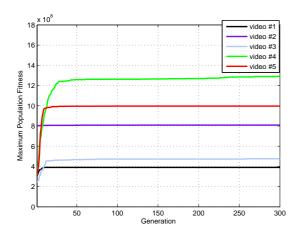


Figure 6: Optimization results for videos V1-V5, plotting maximum fitness in each generation.

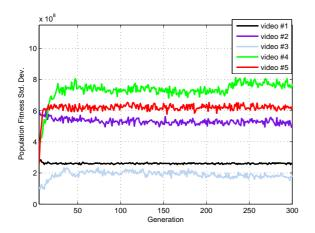


Figure 7: Optimization results for videos V1 - V5, plotting standard deviation (fitness diversity) for each generation.

4.2 Cutting, Zooming and Panning

For videos V3 - V5 we re-enabled the zooming/panning mechanism to run the system with full functionality. Figure 5 shows the cuts made in the source video to isolate "interesting" parts of the time-line. Again, source video frames exhibiting a negligible or intermittent response from the interest detector have been cut. Figure 5 also shows the position of the cropping window (red box) within frames. Footage within the window is scaled to create the rendered output footage shown in Figure 8. In the cases of V3 and V4, a crop window is created around the main subject which pans to follow the movement of the subject in the video. In the case of V5 a cropping window is also introduced to zoom in and improve framing of the subject; however since the camera is already panning to follow the subject, no additional panning is introduced. For these results, system parameters were set as in subsection 4.1, but with ratio $w_1: w_2$ set to 1:100. Figures 6,7 again show quick convergence, with negligible change in population fitness or diversity after ~ 50 iterations. For our experiments we ran the optimizations up to 1500 generations (300 are shown).



Figure 8: Final editted clip results from footage V3-V5. Upper strip: Blue box indicates interest detection, red box indicates cropping window. Lower strip: Footage is rendered from within the red window to output the final clip.

5 Conclusion

We have presented a novel tree representation for home video editting, suitable for use in a Genetic Programming (GP) optimization framework. Our representation incorporates cutting, zooming and panning operations. Uniquely, we search for a globally optimal video edit using GP, maximising both aesthetics and interest within the final clip. Our measures for aesthetics are grounded in common directing practice, and our measure for interest is based on the presence of people; the most common subject of interest for home videos.

We have demonstrated the efficacy of our approach over some representative examples of home video footage. Our system quickly converges to an acceptable edit sequence, requiring ~ 50 generations / minute of source video. To capture the subjectivity of video aesthetic, our fitness function is governed by user parameters weighting desire for objects of interest against frequency of cuts, and motion. The short optimization times enable user experimentation to taste.

This paper has focused on GP optimization as a means for generating edit decisions. It has not explored the visual rendering of those edits. Transition effects might be introduced e.g. cross-fades when cutting. Future work may explore alternative cropping operators, for example seam-carving, to accommodate multiple disjoint regions of interest within a frame.

Although our fitness measure lacks the sophistication of [13, 14], we find it suitable for demonstrating value in our GP editting framework, and for the purposes of general home video editting. Extensions to this measure are a possible route for future work. A higher level temporal constraint

(e.g. preferring alternating cuts between subjects during dialogue) might further enhance the aesthetic terms within fitness function. However, within a subject domain as broad as home video, care should be taken to draw a sensible compromise between the complexity of editting heuristics and the generality of footage that may be processed.

Acknowledgements

We are grateful to HP Labs Bristol for funding this research under HP's IRP programme. Thanks to David Slatter, Phil Cheatle and Darryl Greig for fruitful discussions.

References

- M. Al-Hames, B. Hornler, R. Muller, J. Schenk, and G. Rigoll. Automatic multi-modal meeting camera selection for video-conferences and meeting browsers. In *Proc. ICME*, pages 2074–2077, 2007.
- [2] D. Arijon. Grammar of the Film Language. Silman-James Press, 1991.
- [3] D. DeMenthon, V. Kobla, and D. Doermann. Video summarization by curve simplification. In ACM Multimedia, pages 211–218, New York, NY, USA, 1998. ACM.
- [4] V. Ferrari, M. Marin-Jiminez, , and A. Zisserman. Progressive search space reduction for human pose estimation. In *Proc. CVPR*, pages 1–8. IEEE, June 2008.
- [5] A. Girgensohn, S. Bly, F. Shipman, J. Boreczky, and L. Wilcox. Home video editing made easy balancing automation and user control. In *In Human-Computer Interaction INTERACT '01. IOS*, pages 464–471. Press, 2001.
- [6] A. Girgensohn, J. Boreczky, P. Chiu, J. Doherty, J. Foote, G. Golovchinsky, S. Uchihashi, and L. Wilcox. A semiautomatic approach to home video editing. In *UIST '00:* Proceedings of the 13th annual ACM symposium on User interface software and technology, pages 81–89, New York, NY, USA, 2000. ACM.
- [7] D. Goldberg. *Genetic Algorithms in Search Optimization and Machine Learning*. Addison-Wesley, 1989.
- [8] T. Hospedales and O. Williams. An adaptive machine director. In *Proc. British Machine Vision Conference* (*BMVC*), 2008.
- [9] X. Hua, L. Lu, and H. Zhang. Optimization-based automated home video editing system. *IEEE Trans. Circuits Syst. Video Techn.*, 14(5):572–583, 2004.
- [10] J. Koza. Genetic programming: A paradigm for genetically breeding populations of computer programs to solve problems. In Stanford University Computer Science Department technical report STAN-CS-90-1314, 1990.

- [11] J. Koza and R. Poli. Search Methodologies: Introductory Tutorials in Optimization and Decision Support Techniques. Springer, 2005.
- [12] R. Lienhart. Abstracting home video automatically. In *ACM Multimedia*, pages 37–40, New York, NY, USA, 1999. ACM.
- [13] Y. Ma, L. Lu, H. Zhang, and M. Li. A user attention model for video summarization. In *ACM Multimedia*, pages 533–542, New York, NY, USA, 2002. ACM.
- [14] T. Mei, X. Hua, H. Zhou, and S. Li. Modeling and mining of users' capture intention for home videos. *IEEE Transactions on Multimedia*, 9(1):66–77, 2007.
- [15] A. Nagasaka and Y. Tanaka. Automatic video indexing and full-video search for object appearances. In *Proc. VDB*, pages 113–127, 1991.
- [16] R. Oami, A. Benitez, S. Chang, and N. Dimitrova. Understanding and modeling user interests in consumer videos. In *Proc. ICME*, pages 1475–1478, 2004.
- [17] R. Poli, W. Langdon, and N. McPhee. *A Field Guide to Genetic Programming*. Lulu, 2008.
- [18] P. Viola and M. Jones. Robust real-time face detection. *Int. J. Comput. Vision*, 57(2):137–154, 2004.